

NATIONAL MI IS PLEASED TO BRING YOU OUR Winter 2020 Edition of the Economic Market Snapshot

As reported by John Burns Real Estate Consulting, Realtors are more optimistic about housing conditions going into 2020 than they were going into 2019. The current conditions component of Realtor confidence rose 22 percent and the six-month outlook rose 20 percent yearover-year. The economy remains strong with a 3.5 percent US unemployment rate. The U6, a broader measure that captures underemployment and discouraged workers, hit a record low of 6.7 percent in December 2019.

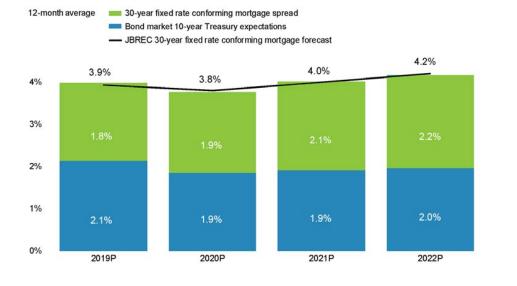
- The 30-year fixed mortgage rate is projected to remain low between 3.8 - 4.2 percent over the 2020-2022 period.
- The John Burns Market current market condition report indicates strong improvements in the top 50 housing markets in January 2020. Slow markets have decreased from 38 percent to 24 percent, and strong markets have increased from 0 percent to 8 percent.
- Nearly half of homebuyers aged 28 and younger are putting
 5 percent or less down on their homes. The availability of low

down payment mortgages may be contributing to the small uptick to 38 percent homeownership rate for this youngest age group.

US existing home sales closings are projected to remain strong, reaching an annual rate of 5.5 million in 2020. The John Burns proprietary economic performance index has continued to improve overall since 2009, despite trending slightly below average at the end of 2019. Low interest rates and the low unemployment rate support the strong projections for existing home sales closings.

We Base Our Mortgage Rate Forecast on Market Pricing for 10-Year Treasuries and Our View of the Mortgage Premium

The future spread for mortgage rates over 10-year Treasuries should be ~20-30 basis points higher than the historical 170 basis point spread for 3 reasons: 1) Mortgage servicing compliance costs have risen ~25bps per year, 2) GSE mortgage fees have increased ~25bps per year, 3) Mortgage investing risk has increased as some liability shifts to mortgage owners, but has also decreased due to better documentation and an explicit government guarantee, so assume a negligible net effect. We are calling for slowing economic growth going forward, which should gradually drive premiums higher. The spread can vary widely over time for other reasons.



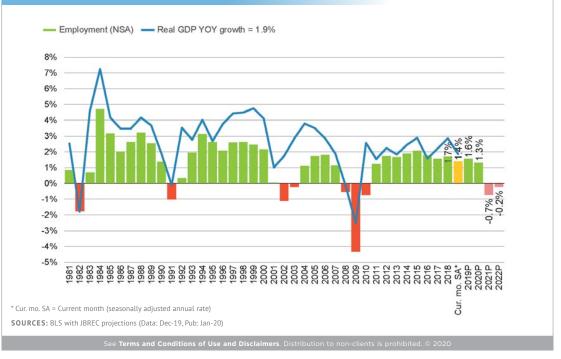
SOURCES: Bloomberg; John Burns Real Estate Consulting, LLC (Data: Dec-19, Pub: Jan-20)

See Terms and Conditions of Use and Disclaimers. Distribution to non-clients is prohibited. ©

US Employment Growth Rates

We forecast slowing job growth through 2020 and a decline starting in 2021.

US EMPLOYMENT ANNUAL GROWTH RATES



30-YEAR FIXED CONFORMING MORTGAGE RATE FORECAST

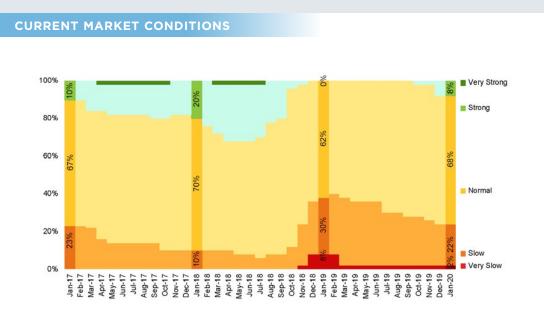
US Existing Home Sale Closings

Existing home sales closings are running at a 5.4 million Seasonally Adjusted Annual Rate (SAAR). We forecast a 2% increase in 2020. We expect declining existing home sales closings in 2021/2022.



Current Market Conditions: 68% of Markets are Normal

In our rating process, Normal reflects builders selling 2-3/month per community with slightly rising net prices. The share of Slow/Very Slow markets remains elevated at 24%.



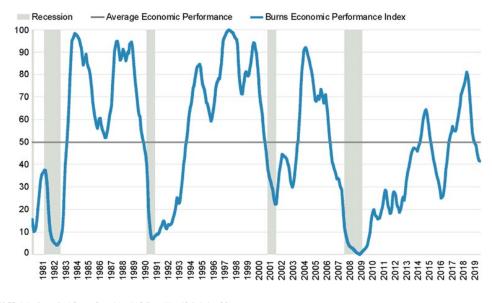
Percentages may not add up to 100% due to rounding as some months less than 50 markets are rated. SOURCE: John Burns Real Estate Consulting, LLC (Pub: Jan-20)

Ferms and Conditions of Use and D

Our proprietary index shows that US economic performance is slightly below average compared to history.

The Burns National Economic Index tracks 34 major data points that quantify the current state of the economy.

BURNS ECONOMIC PERFORMANCE INDEX™



SOURCE: John Burns Real Estate Consulting, LLC (Data: Nov-19, Pub: Jan-20)

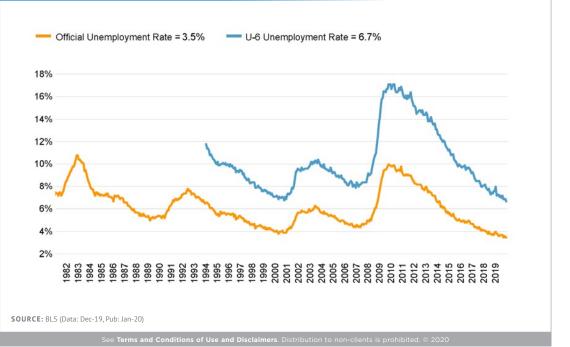
See **Terms and Conditions of Use and Disclaimers**. Distribution to non-clients is prohibited. \odot .

Unemployment Rate

The unemployment rate is at the lowest level since 1969, at 3.5%. The U6, a broader measure of unemployment that captures underemployment and discouraged workers, hit a record low in December.

The U-6 unemployment rate is a broader measure of unemployment that covers part-time workers who would like full-time work and those who have given up looking for work.

US LABOR FORCE UNEMPLOYMENT RATE (SA)

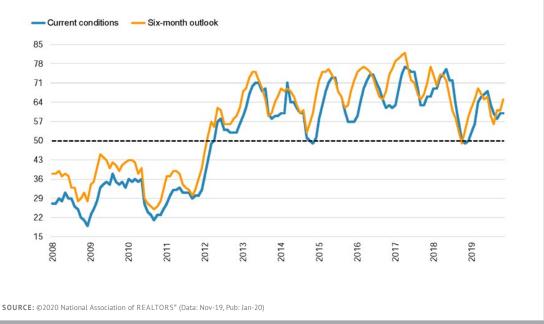


The current conditions component of Realtor confidence rose 22% YOY, while the six-month outlook component rose 20% YOY. Realtors are more optimistic about housing conditions compared to last year.

Realtor Confidence Index (Single-Family)

An index of 50 delineates moderate conditions, a balance of respondents having weak (index=0) and *strong* (index=100) expectations. The index is calculated as a weighted average is not adjusted for seasonality.

REALTOR CONFIDENCE INDEX (SINGLE-FAMILY)

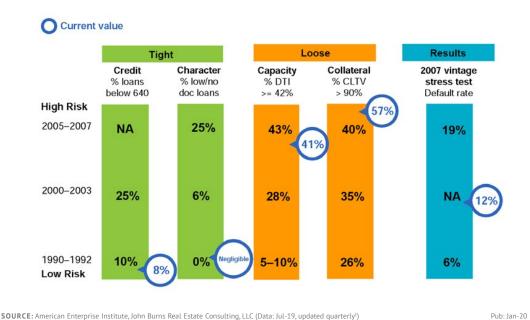


Lending Standards on Government-Backed Loans: 71% of All Loans

Current lending standards are tight on credit and documentation, but not on DTI and LTV.

This chart only includes primary purchase loans guaranteed by the five government agencies (Fannie Mae, Freddie Mac, FHA, VA, and RHS). These loans currently account for 85% of all primary purchase loans (by count). Our current percentage of low/no document loans is based on JBREC analysis. The DTI numbers shown include only back-end DTI percentages.

LENDING STANDARDS



Pub: Jan-20

NATIONAL MI | nationalmi.com

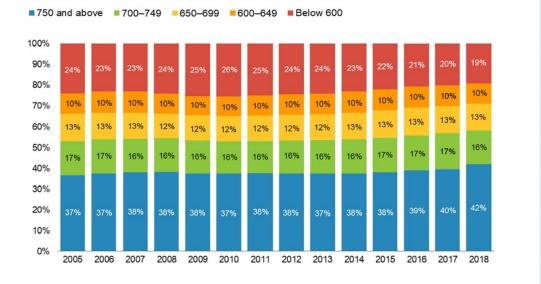
Reprinted with permission by John Burns Real Estate Consulting, LLC. Information and opinions expressed are those of the author(s).

National FICO[®] Score Distribution

Consumers have slowly rebuilt their credit profiles. In 2018, 58% had FICO scores above 700, and 81% had FICO scores above 600.

Scores are based on the following five categories in order of weighting: payment history (35%), amounts owed (30%), length of credit history (15%), new credit (10%), and types of credit used (10%).

NATIONAL FICO[™] SCORE DISTRIBUTION FOR ALL CONSUMERS



SOURCE: FICO™ Banking Analytics Blog (Data: Apr-18, updated quarterly!)

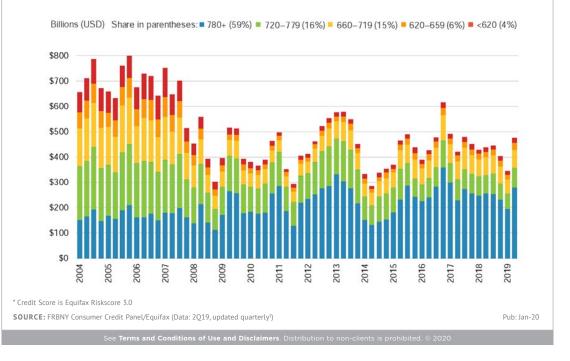
Pub: Jan-20

See Terms and Conditions of Use and Disclaimers. Distribution to non-clients is prohibited. © 20

Mortgage Originations by Credit Score

In 1Q07, 15% of mortgage originations were to subprime borrowers with a credit score of <620. As of 2Q19, only 4% of mortgages went to borrowers with a credit score less than 620.

MORTGAGE ORIGINATIONS BY CREDIT SCORE*



Median Credit Score at Mortgage Origination

The median credit score at mortgage origination fell to 707 during the credit heyday of 2006. Since then, creditors have tightened standards. As of 2Q19, median score at origination was 759.

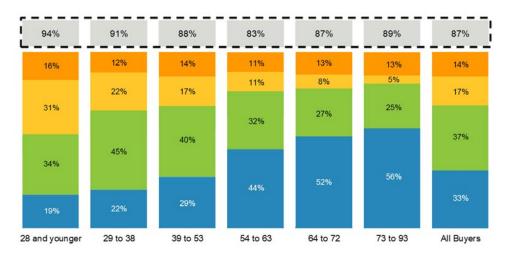


Financing the Home Purchase by Age Group

31% of all home buyers who use a mortgage are putting 5% or less down. The figure jumps to 47% among those 28 and younger. Only 21% of 64- to 72-year-olds have a LTV of +95%.

DOWN PAYMENT AS PERCENT OF HOME VALUE BY AGE OF HOME BUYER*

■ +20% ■ 6% to 20% = 1% to 5% ■ 0%** ■ Median percent financed



* Percentages only include homes that were purchased with a mortgage ** 0%: Financed the entire purchase price with a mortgage

SOURCE: @2019 National Association of REALTORS® Home Buyer and Seller Generational Trends (Data: 2019, updated quarterly!)

ee Terms and Conditions of Use and Disclaimers. Distribution to non-clients is prohibit

Pub: Jan-20

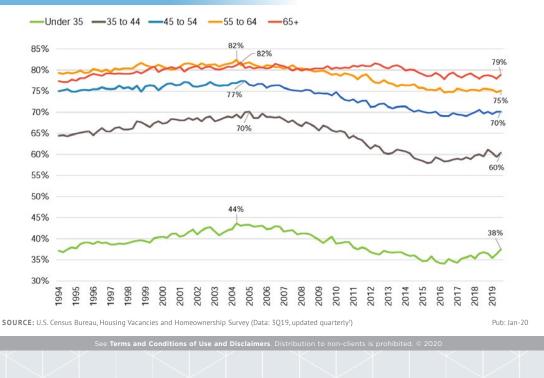
NATIONAL MI | nationalmi.com

Reprinted with permission by John Burns Real Estate Consulting, LLC. Information and opinions expressed are those of the author(s).

Homeownership Rate by Age

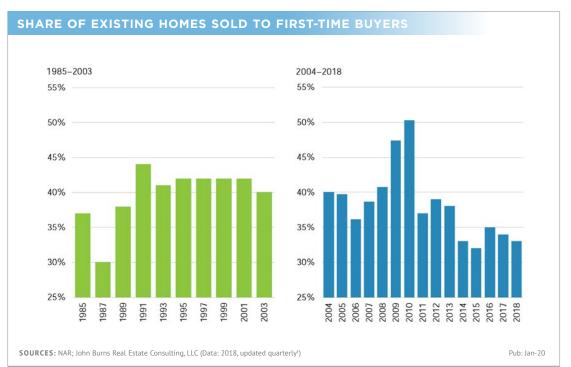
Homeownership rates across age groups have dropped noticeably from 2004-2005 levels.

HOMEOWNERSHIP RATE BY AGE



Share of Homes Sold to First-Time Buyers

The share of existing homes sold to first-time buyers is near the lowest level since 1987. Peak share was reached in 2010, when 50% of buyers were first-time buyers.



ee Terms and Conditions of Use and Disclaimers.

JOHN BURNS REAL ESTATE CONSULTING

Trusted Analysis FOR **Executive Decisions**

John Burns Real Estate Consulting, LLC helps executives make informed housing industry decisions. Our clients engage with us in two primary ways:



RESEARCH

An ongoing, retainer-based relationship, providing clients with our published research, client services, and exclusive events.

_ / _•	

CONSULTING

A specific contracted engagement to help clients with a housing related strategic decision.

REALESTATECONSULTING.COM

See Terms & Conditions of Use and Disclaimers:	realestateconsulting.com/terms-and-conditions-of-use
Projections:	There will usually be differences between projected and actual results, and the differences may be material. We have no liability with respect to the achievement of any projections or forecasts.
Errors and Omissions:	While we continuously strive to adequately collect all of the data and address all of the issues, it is your responsibility to identify errors and omissions in this report.
Liability:	We assume no liability for anything in this report or for decisions made based on information in this report.



info@realestateconsulting.com

Nationalmi

Let us make your JOB EASIER

National MI offers more than just **mortgage insurance**. When you do business with us, you will have access to:

- Industry leading sales experts and an unparalleled customer experience, including our award-winning Solution Center team
- An extensive training library and educational webinars featuring industry professionals such as Millennial expert and Cultural Outreach founder Kristin Messerli, bestselling author of Oh, shift! Jennifer Powers, founder and director of 90-Day Sales Manager™ Bruce Lund, Ph.D, and more.
- Competitive Rate GPS[™] for your borrowers available through most LOS and pricing engines, on our mobile app, and by visiting our website

Cautionary Note Regarding Forward Looking Statements

This Market Snapshot report contains forward looking statements within the meaning of Section 27A of the Securities Act of 1933, as amended (the "Securities Act"), Section 21E of the Securities Exchange Act of 1934, as amended (the "Exchange Act"), and the U.S. Private Securities Litigation Reform Act of 1995. Forward-looking statements are statements about future, not past, events and involve certain important risks and uncertainties, any of which could cause actual events to differ materially from those expressed in such forward-looking statements. Forward-looking statements in this report include, without limitation, statements regarding certain economic and market indicators that impact the U.S. residential mortgage and mortgage guaranty insurance markets. Any or all of the forward-looking statements in this report may turn out to be inaccurate. More information about the risks, uncertainties and assumptions affecting National MI can be found in the risk factors and forward-looking statements are necessarily only estimates of future trends, and actual events may differ materially from sepecifically disclaim, any obligation to revise any forward-looking statements. We do not undertake, and specifically disclaim, any obligation to revise any forward-looking statements or circumstances.

 rate-gps.nationalmi.com
 Image: Comporation
 Imag