

NATIONAL MI IS PLEASED TO BRING YOU OUR Spring 2022 Edition of the Economic Market Snapshot

John Burns Consulting expects employment to grow 3.3 percent YOY in 2022 following 3.0 percent growth in 2021. Employment growth will slow but remain positive through 2025. The unemployment rate fell in March to 3.6 percent and the U6, a broader measure of unemployment that captures underemployment and discouraged workers also fell to 6.9 percent.

While employment numbers are positive, there are some headwinds in the housing industry as outlined below:

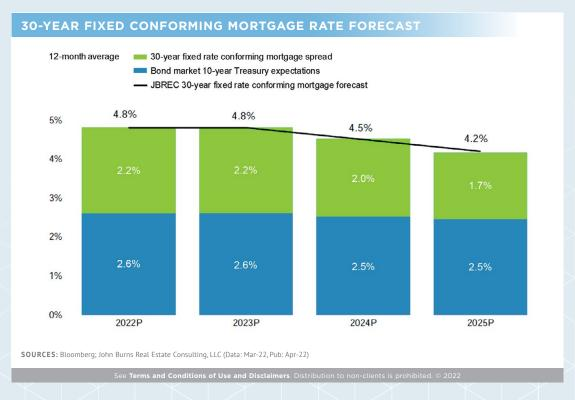
- In March 2022 The forecast for 30-year mortgage interest rates has been revised upward to 4.8 percent for 2022 and 2023 based on an increase in the bond market 10-year treasury expectations. The bond market is fluid and may impact further adjustments to mortgage rates as we progress further into 2022.
- U.S. existing home sale closings will fall slightly in 2022 to 5.9 million, due in part to rising mortgage interest rates.

- While 92 percent of the top 50 housing markets continue to have strong or very strong market conditions, some markets were downgraded in April due to slowing sales.
- Homeownership rates fell slightly for those under age 35 in 4Q21.

While a rising interest rate environment is contributing to some challenges in the housing industry, there is a foundation of strong employment numbers and while U.S. existing home sale closings are down slightly, they are still strong and expected to remain higher than in recent years. Credit quality remains strong with a median credit score at origination of 778 in 4Q21.

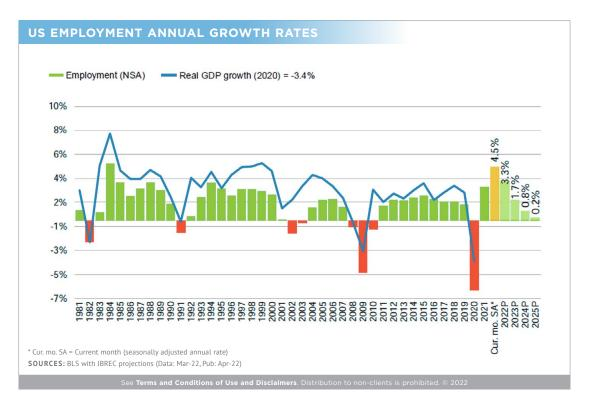
We Base Our Mortgage Rate Forecast on Market Pricing for 10-Year Treasuries and Our View of the Mortgage Premium

The future spread for mortgage rates over 10-year Treasuries should be ~20-30 basis points higher than the historical 170 basis point spread for 3 reasons: 1) mortgage servicing compliance costs have risen ~25bps per year, 2) GSE mortgage fees have increased ~25bps per year, 3) mortgage investing risk has increased as some liability shifts to mortgage owners, but has also decreased due to better documentation and an explicit government guarantee, so assume a negligible net effect. We are calling for slowing economic growth going forward, which should gradually drive premiums higher. The spread can vary widely over time for other reasons.



U.S. Employment Growth Rates

We expect employment to grow 3.3% YOY in 2022 following 3.0% growth in 2021. We expect employment growth will slow but remain positive through 2025.



U.S. Existing Home Sale Closings

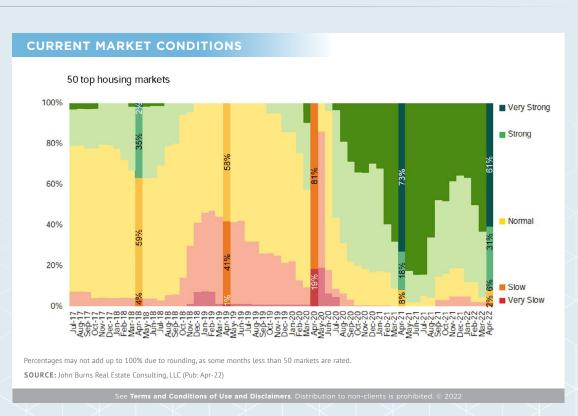
We forecast existing home sales will fall slightly in 2022 due to rising mortgage rates.



Current Market Conditions: 61% of Markets are Very Strong

92% of markets are Strong or Very Strong. We downgraded some markets in April due to slowing sales, in part due to rate increases. Normal reflects builders selling 2-3/month per community with rising net prices.

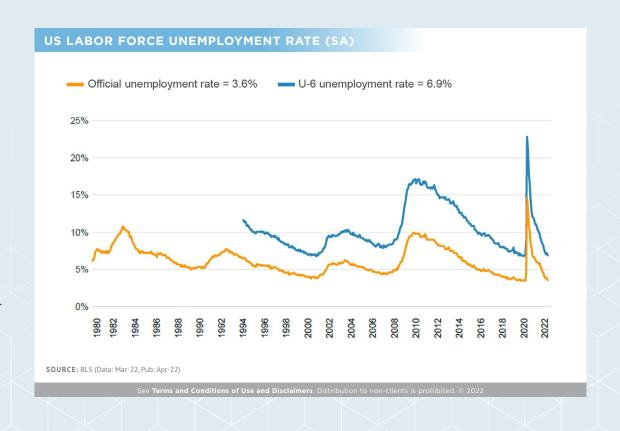
Current market conditions is weighted by new home revenue (new home median price single family permits TTM). This calculation allows for more accurate representation of how the U.S. is performing as it factors in market size.



Unemployment Rate

The unemployment rate fell to 3.6% in March. The U6, a broader measure of unemployment that captures underemployment and discouraged workers, fell to 6.9%.

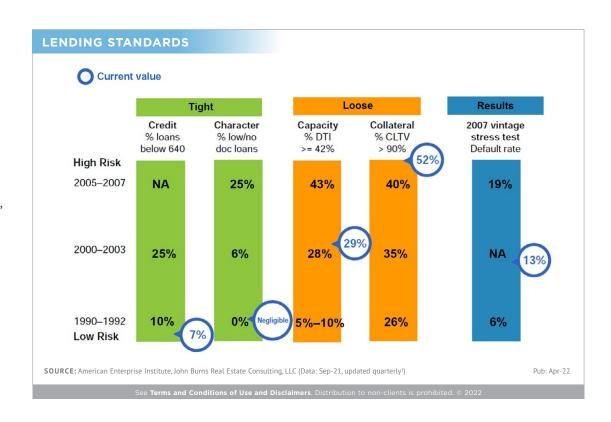
The U6 unemployment rate is a broader measure of unemployment that covers part-time workers who would like full-time work and those who have given up looking for work.



Lending Standards on Government-Backed Loans: 81% of All Loans

Current lending standards are tight on credit and documentation, but not on DTI and LTV.

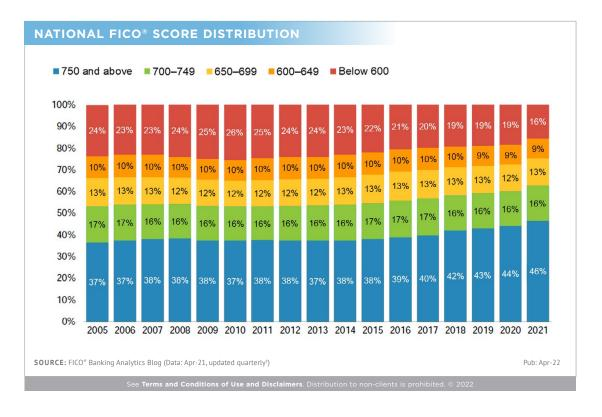
This chart only includes primary purchase loans guaranteed by the five government agencies (Fannie Mae®, Freddie Mac, FHA, VA, and RHS). These loans currently account for 70% of all primary purchase loans (by count). Our current percentage of low/no document loans is based on JBREC analysis. The DTI numbers shown include only back-end DTI percentages.



National FICO® Score Distribution

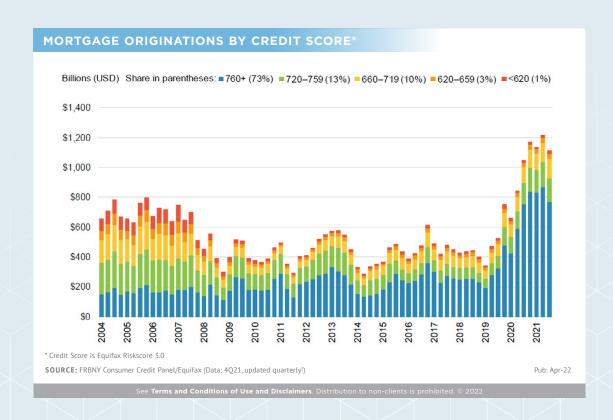
Consumers have slowly rebuilt their credit profiles. In 2021, 62% had FICO scores above 700, and 84% had FICO scores above 600.

Scores are based on the following five categories in order of weighting: payment history (35%), amounts owed (30%), length of credit history (15%), new credit (10%), and types of credit used (10%).



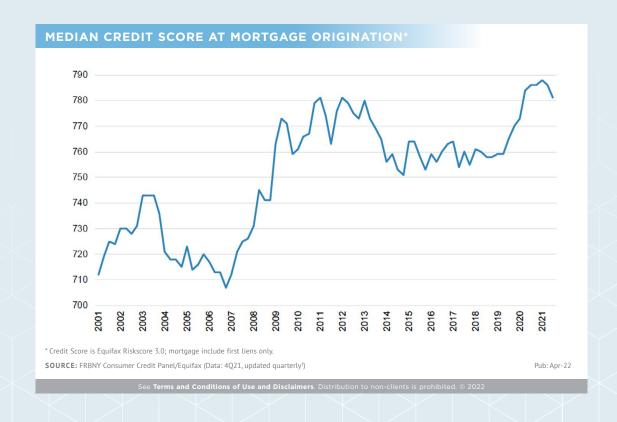
Mortgage Originations by Credit Score

In 1Q07, 15% of mortgage originations were to subprime borrowers with a credit score of <620. As of 4Q21, only 2% of mortgages went to borrowers with a credit score less than 620.



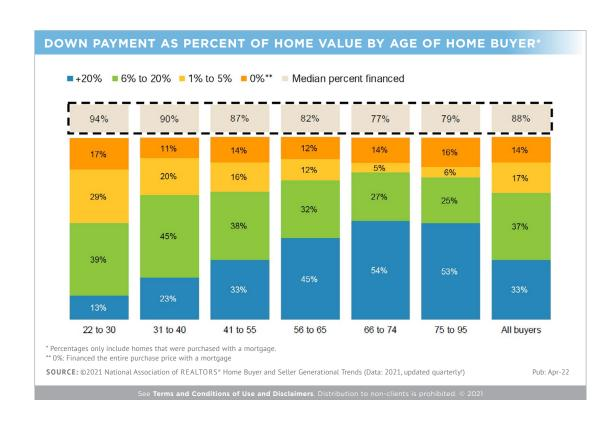
Median Credit Score at Mortgage Origination

The median credit score at mortgage origination fell to 707 during the credit heyday of 2006. Since then, creditors have tightened standards. As of 4Q21 median score at origination was 778.



Financing the Home Purchase, by Age Group

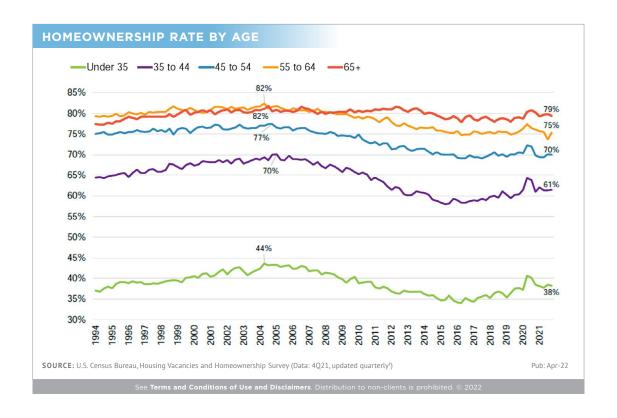
31% of all home buyers who use a mortgage are putting 5% or less down. The figure jumps to 46% among those 30 and younger. Only 19% of 66- to 74-year-olds have an LTV of +95%.



Homeownership Rate by Age

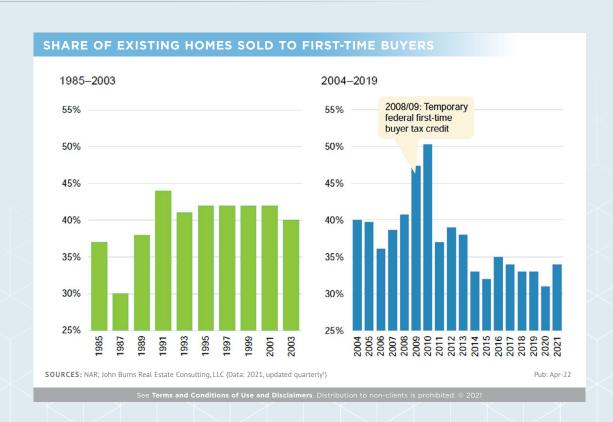
Homeownership fell slightly for those under 35 in 4021.

Note: The pandemic complicated the Census Bureau's collection process in 2020. We advise using caution in comparing data from this time period.



Share of Homes Sold to First-Time Buyers

The share of existing homes sold to first-time buyers rose in 2021 but remains low. Peak share was reached in 2010 when 50% of buyers were first-time buyers due to temporary tax credits.





Trusted Analysis FOR Executive Decisions

John Burns Real Estate Consulting, LLC helps executives make informed housing industry decisions. Our clients engage with us in two primary ways:



RESEARCH

An ongoing, retainer-based relationship, providing clients with our published research, client services, and exclusive events.



CONSULTING

A specific contracted engagement to help clients with a housing related strategic decision.

REALESTATECONSULTING.COM

See Terms & Conditions of Use and Disclaimers:

realestateconsulting.com/terms-and-conditions-of-use

Projections:

There will usually be differences between projected and actual results, and the differences may be material. We have no liability with respect to the achievement of any projections or forecasts.

Errors and Omissions:

While we continuously strive to adequately collect all of the data and address all of the issues, it is your responsibility to identify errors and omissions in this report.

Liability:

We assume no liability for anything in this report or for decisions made based on information in this report.



in fo@real estate consulting.com

NATIONAL MI | nationalmi.com | ECONOMIC MARKET SNAPSHOT

here for you

When you do business with us, you have access to more than just competitively priced private mortgage insurance.

NATIONAL MI UNIVERSITY

An extensive training library and educational webinars featuring industry professionals such as millennial expert and Cultural Outreach founder Kristin Messerli; bestselling author of Oh, shift! Jennifer Powers; founder and director of 90-Day Sales Manager™ Bruce Lund, Ph.D.; and more.

INDUSTRY EXPERTS

Industry-leading sales experts and an award-winning Solution Center team providing you with an unparalleled customer experience.

LEARN MORE:



Contact your Account Manager to learn more or visit nationalmi.com.

NationalMi

Cautionary Note Regarding Forward Looking Statements

This Market Snapshot report contains forward looking statements within the meaning of Section 27A of the Securities Act of 1933, as amended (the "Securities Act"), Section 21E of the Securities Exchange Act of 1934, as amended (the "Exchange Act"), and the U.S. Private Securities Litigation Reform Act of 1995. Forward-looking statements are statements about future, not past, events and involve certain important risks and uncertainties, any of which could cause actual events to differ materially from those expressed in such forward-looking statements. Forward-looking statements in this report include, without limitation, statements regarding certain economic and market indicators that impact the U.S. residential mortgage and mortgage guaranty insurance markets. Any or all of the forward-looking statements in this report may turn out to be inaccurate. More information about the risks, uncertainties and assumptions affecting National MI can be found in the risk factors and forward-looking statements cautionary language contained in our Annual Report on Form 10-K and in other filings we make with the Securities and Exchange Commission. All forward-looking statements are necessarily only estimates of future trends, and actual events may differ materially from expectations. You are, therefore, cautioned not to place undue reliance on such statements. We do not undertake, and specifically disclaim, any obligation to revise any forward-looking statements to reflect the occurrence of future events or circumstances.

rate-gps.nationalmi.com











